Procedural Manual for the Department of Public Safety, AZ NEW CHANGES EFFECTIVE IMMEDIATELY 04-21-09

Response Times and Deadlines

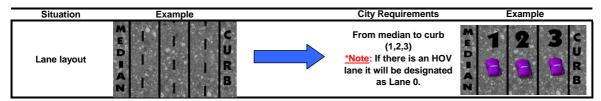
Process:	Time frame:		
Send to police authorization	Within 5 days of violation date		
Police authorization '	Will occur within 3 days of receipt		
Mail out violation	On or before the 10th calendar day from date of violation		
Returned Nomination	Must be within days		
Process Nomination	Must be mailed within days from date received		
Readdressing	full readdress: transunion & enter in smartops, no fwd address: dismiss in smartops		
Retain issued citation data	For no less than 12 months		
Legal or contractual obligation	legal obligation :: may not issue notices after timeframe ::		

V1 - Special Notes for DPS				
1. If you cannot obtain face image, revert to B scene within the face image.				
2. If you cannot obtain plate image, revert to A scene within the plate image.				
3. The Reset button must be used prior to making any changes to a plate read (including changing the state) or for restarting an incident after it has been reset during QA.				
4. Send all vehicles registered to a government entity. These usually have a "G" plate if it is an AZ plate. Do not reject for any reason (including missing video) – we must send all government vehicles regardless of the image quality. If we				
cannot get the entire plate – send through with 6X's in the plate field to NOF, 123 Any St, DPS, AZ 00000 . Please ask your supervisor or Team Lead if you have any questions.				
5. Please make sure video is working and clear. If not, report issue to supervisor/lead, and reject for Miscellaneous Camera Issue.				
6. Reporting a Camera Issue: Before you report a camera issue to the lead, please make sure to have 3 incident numbers for the same location with the same issue.				
7. Accidents: Log the accident in the "Accident Log" and process as normal. If you can't get a face and/or plate read, send it through as NOF, 123 Any St, DPS, AZ 00000 with 6 X's in plate field. Please don't forget to check corporate/incomplete. Do Not Reject accidents!				
8. <u>Do Not</u> reject any incidents for face issues if we can capture the plate image, send to batch. you can capture plate image and not the face image, do not reject – send to batch.				
If you cannot capture plate, follow normal processing guidelines				
9. FACE IMAGES: AZDPS requires 50% of face visible. Otherwise, if the face is obstructed by any other means, or if the driver would not be recognizeable in person, reject the incident for the appropriate reject reason.				

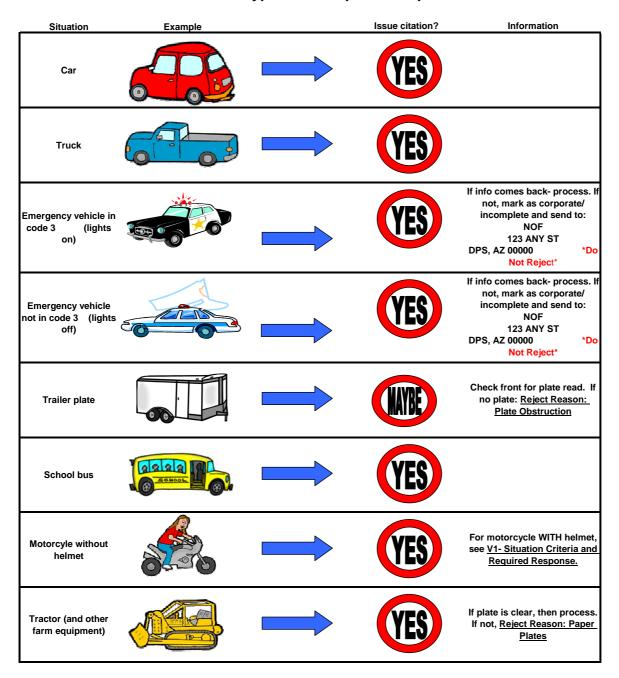
*****See Special Notes below when processing Speed Van incidents (located after the V2 Lookup Information)*****

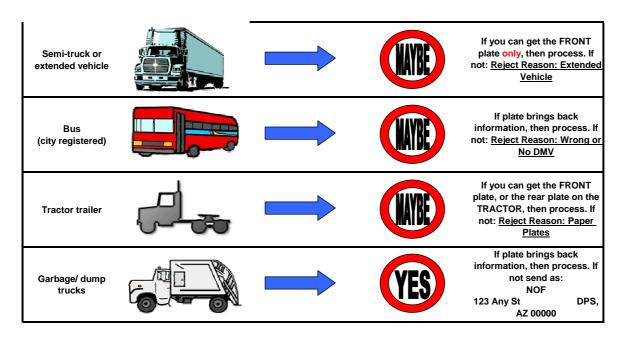
10. DPS would like to review incidents where the driver is blatantly obstructing his/her face (with a hand, magazine, clothing, etc).

Lane Numbering (only pertains to Fixed Speed)

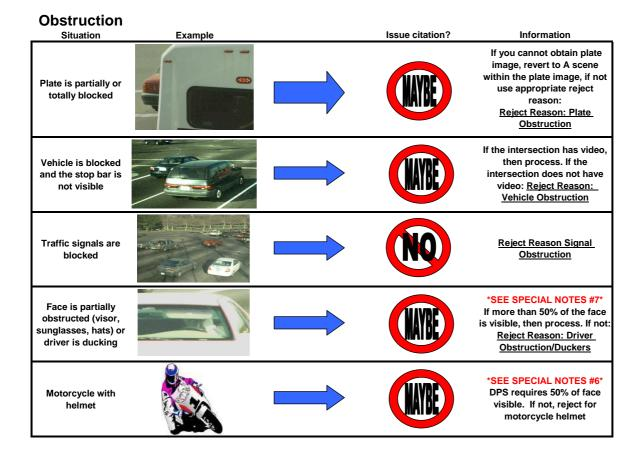


V1- Vehicle Types and Required Response

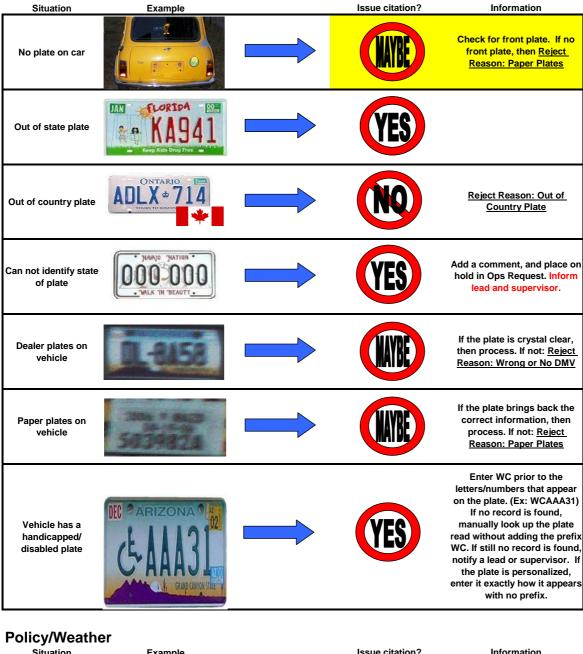




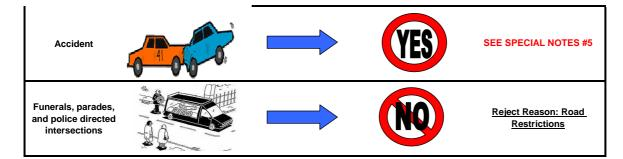
V1- Situation Criteria and Required Response



Registration



Situation	Example	Issue citation?	Information
Heavy fog, rain, snow, e.t.c.		WARE	If the violation and plate are clear, then process. If not: <u>Reject Reason:</u> <u>Weather/Nature</u>
Sun glare on windscreen- can't see driver's face		NQ	Reject Reason: Sun Glare **Hint: If windshield is blacked out in the daytime, that is usually considered sunglare.



Face Issues

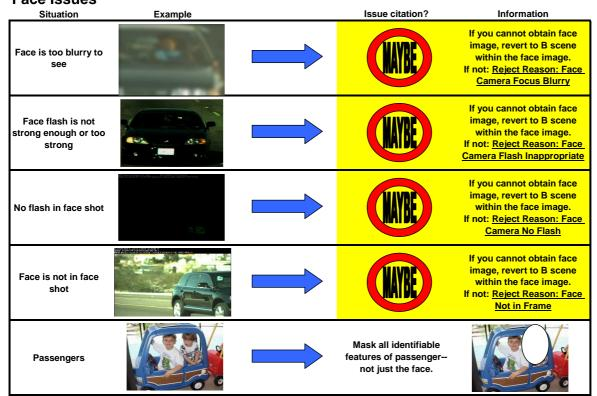
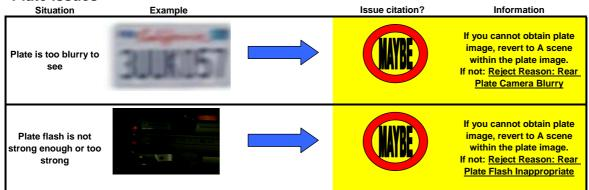
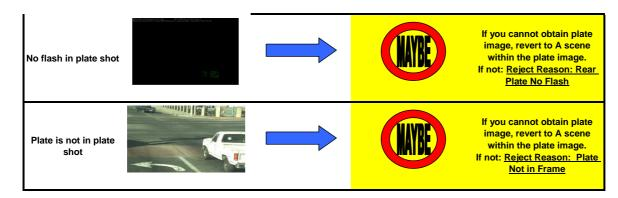


Plate Issues







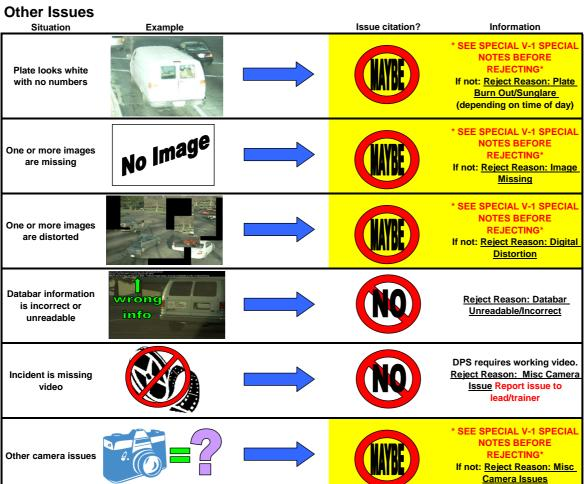
Scene Image Issues

Situation	Example	Issue citation?	Information
Scene image is too blurry to see	•	YES	<u>Do Not Reject or Enhance</u>
Scene image flash is not strong enough or too strong		YES	<u>Do Not Reject or Enhance</u>
No flash in one or both scene images	and the second s	YES	<u>Do Not Reject or Enhance</u>

No Offense Issues



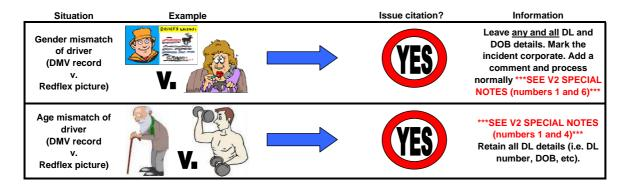




V2 - Special Notes for DPS

- 1. Please add a comment for the following reasons: a) gender mismatch; b) age mismatch; c) vehicle mismatch; d) no vehicle information; e) criminal speed; f) accidents; g) DL details are missing; h) no DMV info.
- 2. If a vehicle comes back registered to Alamo (this includes Alamo Financing), regardless of state plate, please use the following address: Alamo, Po Box 22233, Tulsa, OK 74121.
- 3. All vehicles registered to <u>Wal-Mart in Pauls Valley, OK</u> should be sent to: <u>Private Fleet Safety Department, 311 N Walton, Mail Stop 650, Bentonville, AR 72716-0650</u>.
- 4. Mark an incident corporate/incomplete if it is a true business, age and/or gender mismatch, vehicle mismatch, or criminal speed.
- 5. AZ DMV may bring back different vehicle types than other cities (ex. all SUVs are listed as station wagons in AZ); please check the NLETS manual for a breakdown of AZ DMV vehicle types.
- 6. If you have a gender mismatch, check the white box in the More screen to see if there is another Registered Owner info that matches the gender. If there is RO info that matches the drivers gender, add that info. If not, mark coprorate/incomplete and leave any and all DL and DOB details.
- If a plate read comes back with person/company information but no vehicle details, please leave the RO details, mark the incident corporate and send through to the PD. Add a comment, "No vehicle information".
- 8. If DMV information comes back for a plate stating Credit Use Only, Do Not enter the vehicle information (the plate is in transition). Mark the incident corp/incomplete and leave all or any R/O details. As usual add a comment "credit use only".
- 9. Information that comes back as "Owner Notice of Sale": Look up manually through NLETS. If buyer is listed with complete name and address, input manually in the correct fields. If no buyer is listed, input the previous owner info manually in correct fields. If buyer is listed but not with a complete address, input the previous owner info manually in the correct fields. You will then process the incident normally: Input vehicle information. Check for criminal speed, gender mm, age mm etc. and process as normal per manual.
- 10. If a vehicle is registered to a rental agency, you must check that it has the correct address. If it does not, replace the address in SmartOps with the correct address. (See "Rental Agency Addresses" Tab). Only applies to AZ plates.
- 11. Please delete all special characters in the V2 Stage <u>except</u> '&'. Delete periods (ex. P.O. Box), Dashes, Slashes, Commas, Hyphens (between last names ex. Doe-Smith), and % (ex. %SR).

V2 and Manual Lookup Information



Vehicle make/model mismatch (DMV record v. Redflex picture)







If the plate is crystal clear, mark as corporate and send with license information. Add comment "Clear Plate Read/Vehicle Mismatch/Nlets checked". If plate is not crystal clear, reject for appropriate reason (i.e. plate obstruction, blurry plate, etc)

No DMV Information







Delete all Vehicle and license details. Mark Corporate/Incomplete and

corporate/Incomplete an send as: NOF

123 Any St DPS AZ 00000 Leave comment--No DMV Info

Vehicle owner comes back as a business







Check white box for RO info.
If not given, delete DL
information and mark as
corporate/incomplete.

Registered owner's address is protected under law (street address doesn't come back from the DMV)



DPS PD





corporate/incomplete.

Mark Corporate/Incomplete

and send as:
NOF

123 Any St DPS,
AZ 00000

Both a physical address AND a PO Box address was returned for the registered owner



PO Box 12345
D.O.B.: 07/07/1977





Always enter the PO Box address in DPS.

No Drivers License Number No Date of Birth No DL Details (In State Plates) DL#: D0017504 Eyes: Blue Hair: Brown Height: 6'01" Weight: 175





Both DL and DOB info are required.

this information is not provided, mark as corporate/incomplete. Add a comment--No DL Info Given. If any other DL details are not given do not mark corp do not leave comment.

No Drivers License Number No Date of Birth No DL Details (Out of State Plates) D.O.B.: 07/07/1977
DL#: D0017504
Eyes: Blue
Hair: Brown
Height: 6'01"
Weight: 175





Any information provided from the DMV must be entered. If this information is not provided, do not mark as corporate/incomplete.

Speed Van Special Notes

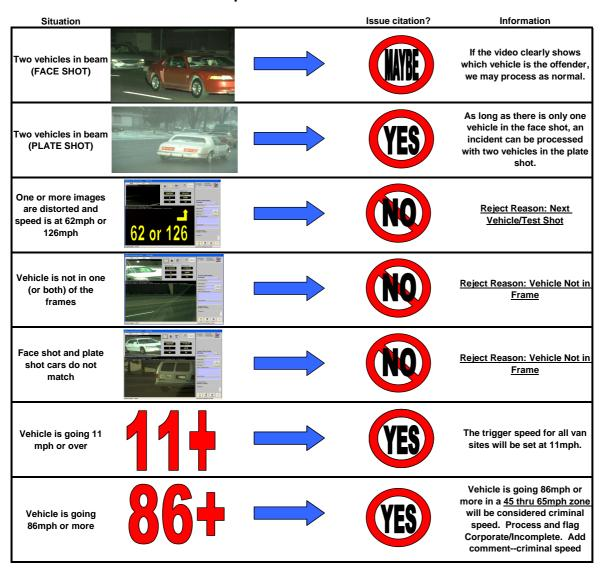
1. In Highway incidents, if a vehicle is in the 4th lane or further from the camera, and the face and/or plate is blurry (unreadable, unrecognizable, not in frame), please reject for No Offense — Other, not for camera issues. The counting of the lanes must be actual lanes, and not the shoulder. Also the counting of the lane starts with the lane closest to the speed van.

of the lanes must be actual lanes, and not the shoulder. Also the counting of the lane starts with the lane closest to the speed van. If unsure, ask a lead/trainer.

If, in the face shot, there are two vehicles in the beam, but the video clearly shows which is the offending vehicle, process as normal.

- 3. In the face shot and video, if two vehicles (or more) are in frame going the same speed, reject for two vehicles in beam. In this situation, the entire video must be viewed.
- 4. To ensure you are capturing the correct vehicle in the plate and face shots: a) check the lane you are zooming in on; b) check the car emblems to make sure they match.
- 5. Speed Van checklist must be filled out for every 10-15 incidents. Turn the check list in to the supervisor at the end of every day.

Speedvan Information



Vehicle is going 90mph or more







Violations with speeds 90mph or greater in a <u>75mph zone</u> will be considered criminal speed. Process and flag Corporate/Incomplete. Add comment--criminal speed

Fixed Speed Special Notes

1. If plate is not in frame due to vehicle changing lanes, reject for No Offense-Other.

Fixed Speed Information

Issue citation? Information Situation This only affects speedvan. Two vehicles in beam Match up the lane numbers (FACE SHOT) on the databar and the pictures. This only affects speedvan. Match up the lane numbers Two vehicles in beam (PLATE SHOT) on the databar and the pictures. Vehicle is not in one Reject Reason: Vehicle Not in (or both) of the **Frame** frames Vehicle is going 11 The trigger speed for all fixed mph or over sites will be set at 11mph. Vehicle is going 86mph or more in a 45 thru 65mph zone Vehicle is going will be considered criminal speed. Process and flag 86mph or more Corporate/Incomplete. Add comment--criminal speed Violations with speeds 90mph or greater in a 75mph zone Vehicle is going will be considered criminal 90mph or more speed. Process and flag Corporate/Incomplete. Add comment--criminal speed

